Vishay Semiconductors



FEATURES

- Silicon epitaxial planar diode
- Electrical data identical with the devices 1N4148 and 1N4448 respectively
- AEC-Q101 qualified
- Material categorization: For definitions of compliance please see www.vishay.com/doc?99912

APPLICATIONS

• Extreme fast switches

PARTS TABLE						
PART	TYPE DIFFERENTIATION	ORDERING CODE	TYPE MARKING	INTERNAL CONSTRUCTION	REMARKS	
LL4148	V_{RRM} = 100 V, V _F = max. 1000 mV at I _F = 50 mA	LL4148-GS08 or LL4148-GS18	-	Single diode	Tape and reel	
LL4448	$\label{eq:V_RRM} \begin{array}{l} V_{RRM} = 100 \mbox{ V}, \\ V_F = max. \ 1000 \mbox{ mV at } I_F = 100 \mbox{ mA} \end{array}$	LL4448-GS08 or LL4448-GS18	-	Single diode	Tape and reel	

ABSOLUTE MAXIMUM RATINGS (T _{amb} = 25 °C, unless otherwise specified)					
PARAMETER	TEST CONDITION	SYMBOL	VALUE	UNIT	
Repetitive peak reverse voltage		V _{RRM}	100	V	
Reverse voltage		V _R	75	V	
Peak forward surge current	t _p = 1 μs	I _{FSM}	2	А	
Repetitive peak forward current		I _{FRM}	500	mA	
Forward continuous current		lF	300	mA	
Average forward current	V _R = 0	I _{F(AV)}	150	mA	
Power dissipation ⁽¹⁾		P _{tot}	500	mW	

Note

⁽¹⁾ Valid provided that electrodes are kept at ambient temperature

THERMAL CHARACTERISTICS (T _{amb} = 25 °C, unless otherwise specified)						
PARAMETER	TEST CONDITION	SYMBOL	VALUE	UNIT		
Thermal resistance junction to ambient air ⁽¹⁾		R _{thJA}	300	K/W		
Junction temperature		TJ	175	°C		
Storage temperature range		T _{stg}	- 65 to + 175	°C		

Note

⁽¹⁾ Valid provided that electrodes are kept at ambient temperature

Rev. 1.9, 27-Mar-13

1

Document Number: 85557





MECHANICAL DATA Case: MiniMELF SOD-80 Weight: approx. 31 mg Cathode band color: black Packaging codes/options:

GS18/10K per 13" reel (8 mm tape), 10K/box GS08/2.5K per 7" reel (8 mm tape), 12.5K/box COMPLIANT

RoHS

LL4148, LL4448



www.vishay.com

Vishay Semiconductors

ELECTRICAL CHARACTERISTICS (T _{amb} = 25 °C, unless otherwise specified)							
PARAMETER	TEST CONDITION	PART	SYMBOL	MIN.	TYP.	MAX.	UNIT
	I _F = 5 mA	LL4448	V _F	620		720	mV
Forward voltage	I _F = 50 mA	LL4148	VF		860	1000	mV
	I _F = 100 mA	LL4448	V _F		930	1000	mV
	V _R = 20 V		I _R			25	nA
Reverse current	$V_R = 20 V, T_j = 150 \ ^{\circ}C$		I _R			50	μA
	V _R = 75 V		I _R			5	μA
Breakdown voltage	$I_{R} = 100 \ \mu A, t_{p}/T = 0.01, t_{p} = 0.3 \ ms$		V _(BR)	100			V
Diode capacitance	$\label{eq:VR} \begin{array}{l} V_{R} = 0 \ V, \ f = 1 \ MHz, \\ V_{HF} = 50 \ mV \end{array}$		CD			4	pF
Reverse recovery time	I _F = I _R = 10 mA, i _R = 1 mA		t _{rr}			8	ns
neverse recovery time	$\label{eq:IF} \begin{array}{l} I_{F} = 10 \text{ mA}, V_{R} = 6 \text{ V}, \\ i_{R} = 0.1 \text{ x } I_{R}, R_{L} = 100 \ \Omega \end{array}$					4	

TYPICAL CHARACTERISTICS (Tamb = 25 °C, unless otherwise specified)

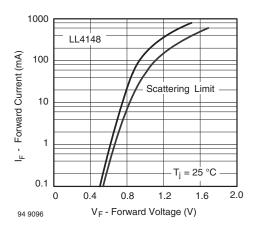


Fig. 1 - Forward Current vs. Forward Voltage

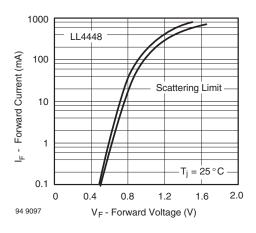


Fig. 2 - Forward Current vs. Forward Voltage

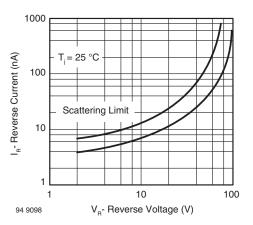


Fig. 3 - Reverse Current vs. Reverse Voltage

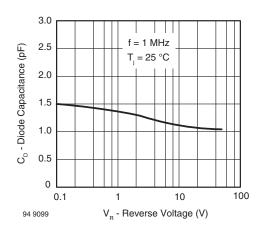


Fig. 4 - Diode Capacitance vs. Reverse Voltage

Rev. 1.9, 27-Mar-13

2

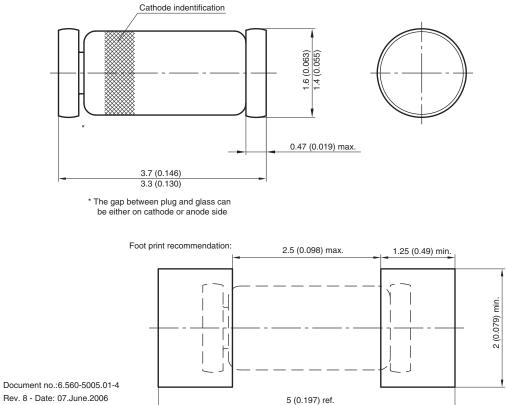
Document Number: 85557

For technical questions within your region: <u>DiodesAmericas@vishay.com</u>, <u>DiodesAsia@vishay.com</u>, <u>DiodesEurope@vishay.com</u> THIS DOCUMENT IS SUBJECT TO CHANGE WITHOUT NOTICE. THE PRODUCTS DESCRIBED HEREIN AND THIS DOCUMENT ARE SUBJECT TO SPECIFIC DISCLAIMERS, SET FORTH AT <u>www.vishay.com/doc?91000</u>



Vishay Semiconductors

PACKAGE DIMENSIONS in millimeters (inches): MiniMELF SOD-80



Rev. 8 - Date: 07.June.2006 96 12070



Vishay

Disclaimer

ALL PRODUCT, PRODUCT SPECIFICATIONS AND DATA ARE SUBJECT TO CHANGE WITHOUT NOTICE TO IMPROVE RELIABILITY, FUNCTION OR DESIGN OR OTHERWISE.

Vishay Intertechnology, Inc., its affiliates, agents, and employees, and all persons acting on its or their behalf (collectively, "Vishay"), disclaim any and all liability for any errors, inaccuracies or incompleteness contained in any datasheet or in any other disclosure relating to any product.

Vishay makes no warranty, representation or guarantee regarding the suitability of the products for any particular purpose or the continuing production of any product. To the maximum extent permitted by applicable law, Vishay disclaims (i) any and all liability arising out of the application or use of any product, (ii) any and all liability, including without limitation special, consequential or incidental damages, and (iii) any and all implied warranties, including warranties of fitness for particular purpose, non-infringement and merchantability.

Statements regarding the suitability of products for certain types of applications are based on Vishay's knowledge of typical requirements that are often placed on Vishay products in generic applications. Such statements are not binding statements about the suitability of products for a particular application. It is the customer's responsibility to validate that a particular product with the properties described in the product specification is suitable for use in a particular application. Parameters provided in datasheets and / or specifications may vary in different applications and performance may vary over time. All operating parameters, including typical parameters, must be validated for each customer application by the customer's technical experts. Product specifications do not expand or otherwise modify Vishay's terms and conditions of purchase, including but not limited to the warranty expressed therein.

Except as expressly indicated in writing, Vishay products are not designed for use in medical, life-saving, or life-sustaining applications or for any other application in which the failure of the Vishay product could result in personal injury or death. Customers using or selling Vishay products not expressly indicated for use in such applications do so at their own risk. Please contact authorized Vishay personnel to obtain written terms and conditions regarding products designed for such applications.

No license, express or implied, by estoppel or otherwise, to any intellectual property rights is granted by this document or by any conduct of Vishay. Product names and markings noted herein may be trademarks of their respective owners.

Mouser Electronics

Authorized Distributor

Click to View Pricing, Inventory, Delivery & Lifecycle Information:

Vishay:

LL4148-GS18 LL4148-GS08 LL4448-GS08 LL4448-GS18