


Vishay Semiconductors

Dual Common Anode Small Signal High Voltage Switching Diode



MECHANICAL DATA

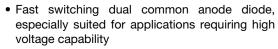
Case: SOT-23

Weight: approx. 8.8 mg
Packaging codes/options:

18/10K per 13" reel (8 mm tape), 10K/box 08/3K per 7" reel (8 mm tape), 15K/box

FEATURES

· Silicon epitaxial planar diode







- AEC-Q101 qualified
- Base P/N-E3 RoHS-compliant, commercial grade
- Base P/N-HE3 RoHS-compliant, AEC-Q101 qualified
- Material categorization: For definitions of compliance please see <u>www.vishay.com/doc?99912</u>

| PARTS TABLE | | | | | |
|-------------|------------------------------------|--------------------------|--------------|---------------|--|
| PART | ORDERING CODE | INTERNAL CONSTRUCTION | TYPE MARKING | REMARKS | |
| GSD2004A | GSD2004A-E3-08 or GSD2004A-E3-18 | Dual diodes common anode | DBA | Tape and reel | |
| | GSD2004A-HE3-08 or GSD2004A-HE3-18 | Dual diodes common anode | DBA | rape and reei | |

| ABSOLUTE MAXIMUM RATINGS (T _{amb} = 25 °C, unless otherwise specified) | | | | | |
|----------------------------------------------------------------------------------------|-----------------------|------------------|-------|------|--|
| PARAMETER | TEST CONDITION | SYMBOL | VALUE | UNIT | |
| Continuous reverse voltage | | V_{R} | 240 | V | |
| Peak repetitive reverse voltage | | V _{RRM} | 300 | V | |
| Forward current (continuous) | | I _F | 225 | mA | |
| Peak repetitive forward current | | I _{FRM} | 625 | mA | |
| Non-venetitive peak familiard accord | t _p = 1 μs | I _{FSM} | 4 | А | |
| Non-repetitive peak forward current | t _p = 1 s | | 1 | А | |
| Power dissipation (1) | | P _{tot} | 350 | mW | |

| THERMAL CHARACTERISTICS (T _{amb} = 25 °C, unless otherwise specified) | | | | | |
|--------------------------------------------------------------------------------|----------------|-------------------|---------------|------|--|
| PARAMETER | TEST CONDITION | SYMBOL | VALUE | UNIT | |
| Typical thermal resistance junction to ambient air (1) | | R _{thJA} | 357 | °C/W | |
| Junction temperature | | Tj | 150 | °C | |
| Storage temperature range | | T _{stg} | - 65 to + 150 | °C | |
| Operating temperature range | | T _{op} | - 55 to + 150 | °C | |

Note

(1) Device on fiberglass substrate



Vishay Semiconductors

| ELECTRICAL CHARACTERISTICS (T _{amb} = 25 °C, unless otherwise specified) | | | | | | |
|------------------------------------------------------------------------------------------|-------------------------------------------------------|-----------------|------|------|------|------|
| PARAMETER | TEST CONDITION | SYMBOL | MIN. | TYP. | MAX. | UNIT |
| Reverse breakdown voltage | I _R = 100 μA | V _{BR} | 300 | | | V |
| Lackage current | V _R = 240 V | I _R | | | 100 | nA |
| Leakage current | $V_R = 240 \text{ V}, T_j = 150 ^{\circ}\text{C}$ | I _R | | | 100 | μΑ |
| Famusard valtage | I _F = 20 mA | V _F | | 0.83 | 0.87 | V |
| Forward voltage | I _F = 100 mA | V _F | | | 1 | V |
| Diode capacitance | $V_F = V_R = 0$, $f = 1$ MHz | C _D | | | 5 | pF |
| Reverse recovery time | $I_F = I_R = 30$ mA, $i_R = 3$ mA, $R_L = 100 \Omega$ | t _{rr} | | | 50 | ns |

TYPICAL CHARACTERISTICS (T_{amb} = 25 °C, unless otherwise specified)

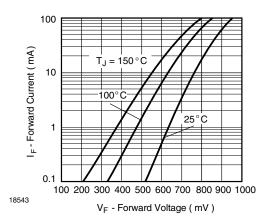


Fig. 1 - Typical Instantaneous Forward Characteristics

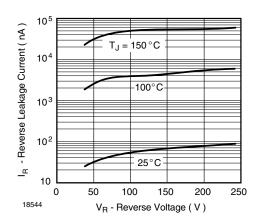
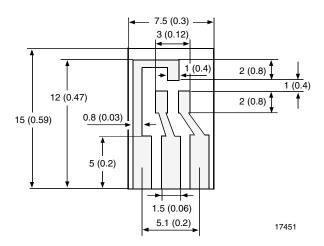


Fig. 2 - Typical Reverse Characteristics

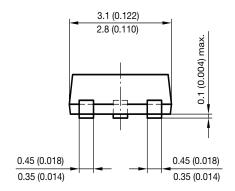
Layout For RthJA test

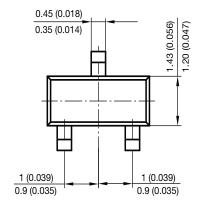
Thickness: Fiberglass 1.5 mm (0.059 in.) Copper leads 0.3 mm (0.012 in.)



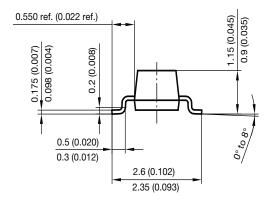
Vishay Semiconductors

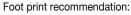
PACKAGE DIMENSIONS in millimeters (inches): SOT-23

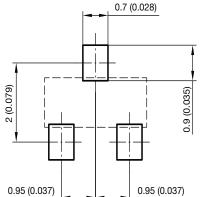




Document no.: 6.541-5014.01-4 Rev. 8 - Date: 23.Sept.2009









Legal Disclaimer Notice

Vishay

Disclaimer

ALL PRODUCT, PRODUCT SPECIFICATIONS AND DATA ARE SUBJECT TO CHANGE WITHOUT NOTICE TO IMPROVE RELIABILITY, FUNCTION OR DESIGN OR OTHERWISE.

Vishay Intertechnology, Inc., its affiliates, agents, and employees, and all persons acting on its or their behalf (collectively, "Vishay"), disclaim any and all liability for any errors, inaccuracies or incompleteness contained in any datasheet or in any other disclosure relating to any product.

Vishay makes no warranty, representation or guarantee regarding the suitability of the products for any particular purpose or the continuing production of any product. To the maximum extent permitted by applicable law, Vishay disclaims (i) any and all liability arising out of the application or use of any product, (ii) any and all liability, including without limitation special, consequential or incidental damages, and (iii) any and all implied warranties, including warranties of fitness for particular purpose, non-infringement and merchantability.

Statements regarding the suitability of products for certain types of applications are based on Vishay's knowledge of typical requirements that are often placed on Vishay products in generic applications. Such statements are not binding statements about the suitability of products for a particular application. It is the customer's responsibility to validate that a particular product with the properties described in the product specification is suitable for use in a particular application. Parameters provided in datasheets and / or specifications may vary in different applications and performance may vary over time. All operating parameters, including typical parameters, must be validated for each customer application by the customer's technical experts. Product specifications do not expand or otherwise modify Vishay's terms and conditions of purchase, including but not limited to the warranty expressed therein.

Except as expressly indicated in writing, Vishay products are not designed for use in medical, life-saving, or life-sustaining applications or for any other application in which the failure of the Vishay product could result in personal injury or death. Customers using or selling Vishay products not expressly indicated for use in such applications do so at their own risk. Please contact authorized Vishay personnel to obtain written terms and conditions regarding products designed for such applications.

No license, express or implied, by estoppel or otherwise, to any intellectual property rights is granted by this document or by any conduct of Vishay. Product names and markings noted herein may be trademarks of their respective owners.

Revision: 13-Jun-16 1 Document Number: 91000

Mouser Electronics

Authorized Distributor

Click to View Pricing, Inventory, Delivery & Lifecycle Information:

Vishay:

<u>GSD2004A-V-GS08</u> <u>GSD2004A-V-GS18</u> <u>GSD2004A-G3-18</u> <u>GSD2004A-HE3-08</u> <u>GSD2004A-E3-08</u> <u>GSD2004A-E3-08</u> <u>GSD2004A-E3-08</u>