

Vishay Semiconductors

Small Signal Fast Switching Diode, High Voltage

Features

- · For surface mounted applications
- Low profile package
- Ideal for automated placement
- · Glass passivated
- High temperature soldering: 260 °C/ 10 seconds at terminals
- Lead (Pb)-free component
- Component in accordance to RoHS 2002/95/EC and WEEE 2002/96/EC



Case: JEDEC DO-219AB (SMF®) Plastic case

Polarity: Band denotes cathode end

Weight: approx. 15 mg
Packaging codes-options:

GS18 / 10 k per 13" reel (8 mm tape), 50 k/box GS08 / 3 k per 7" reel (8 mm tape), 30 k/box







17249

Parts Table

Part	Ordering code	Marking	Remarks		
S07B	S07B-GS18 or S07B-GS08	SB	Tape and Reel		
S07D	S07D-GS18 or S07D-GS08	SD	Tape and Reel		
S07G	S07G-GS18 or S07G-GS08	SG	Tape and Reel		
S07J	S07J-GS18 or S07J-GS08	SJ	Tape and Reel		
S07M	S07M-GS18 or S07M-GS08	SM	Tape and Reel		

Document Number 85733 www.vishay.com

Rev. 1.8, 13-Apr-05

S07B / 07D / 07G / 07J / 07M

Vishay Semiconductors



Absolute Maximum Ratings

T_{amb} = 25 °C, unless otherwise specified

Parameter	Test condition	Part	Symbol	Value	Unit
Maximum repetitive peak reverse voltage		S07B	V _{RRM}	100	V
		S07D	V_{RRM}	200	V
		S07G	V _{RRM}	400	V
		S07J	V _{RRM}	600	V
		S07M	V _{RRM}	1000	V
Maximum RMS voltage		S07B	V _{RMS}	70	V
		S07D	V _{RMS}	140	V
		S07G	V _{RMS}	280	V
		S07J	V _{RMS}	420	V
		S07M	V _{RMS}	700	V
Maximum DC blocking voltage		S07B	V_{DC}	100	V
		S07D	V_{DC}	200	V
		S07G	V_{DC}	400	V
		S07J	V_{DC}	600	V
		S07M	V_{DC}	1000	V
Maximum average forward rectified current	T _{tp} = 75 °C ¹⁾		I _{F(AV)}	1.5	А
	T _A = 65 °C ¹⁾		I _{F(AV)}	0.7	Α
Peak forward surge current 8.3 ms single half sine-wave	T _L = 25 °C		I _{FSM}	25	A

¹⁾ Averaged over any 20 ms period

Thermal Characteristics

 T_{amb} = 25 °C, unless otherwise specified

Parameter	Test condition	Symbol	Value	Unit
Thermal resistance junction to ambient air ²⁾		R _{thJA}	180	K/W
Operating junction and storage temperature range		T _J , T _{STG}	- 55 to + 150	°C

 $^{^{2)}}$ Mounted on epoxy substrate with 3 x 3 mm CU pads (\geq 40 μm thick)

Electrical Characteristics

 T_{amb} = 25 °C, unless otherwise specified

Parameter	Symbol	Min	Тур.	Max	Unit	
Maximum instantaneous forward voltage	1.0 A ³⁾	V _F			1.1	V
Maximum DC reverse current at rated DC blocking voltage	T _A = 25 °C	I _R			10	μΑ
	T _A = 125 °C	I _R			50	μА
Reverse recovery time	$I_F = 0.5 \text{ A}, I_R = 1.0 \text{ A}, I_{rr} = 0.25 \text{ A}$	t _{rr}			1.8	μS
Typical capacitance at 4 V, MHz		C _j		4		pF

 $^{^{3)}}$ Pulse test: 300 μ pulse width, 1 % duty cycle



Vishay Semiconductors

Typical Characteristics (Tamb = 25 °C unless otherwise specified)

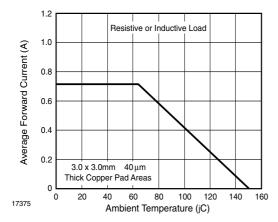


Figure 1. Forward Current Derating Curve

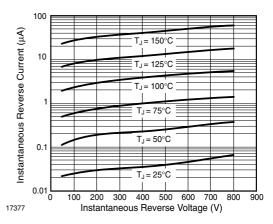


Figure 3. Typical Instantaneous Reverse Characteristics

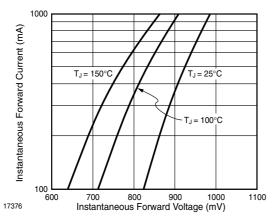


Figure 2. Typical Instantaneous Forward Characteristics

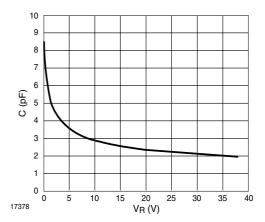


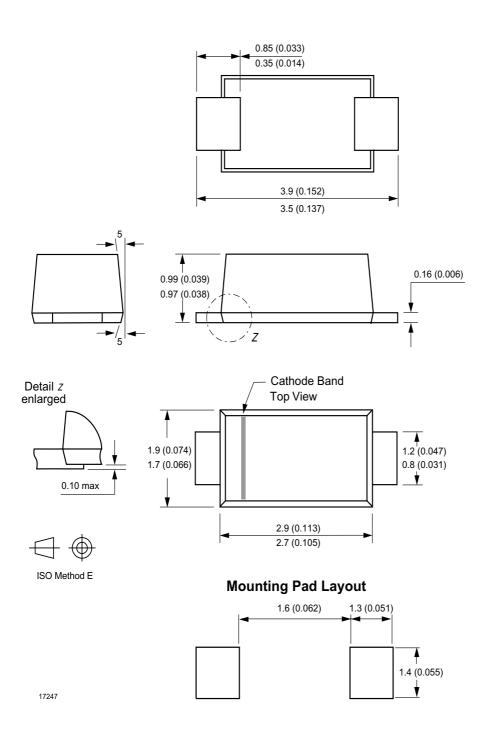
Figure 4. Capacitance vs. Reverse Voltage

S07B / 07D / 07G / 07J / 07M

Vishay Semiconductors

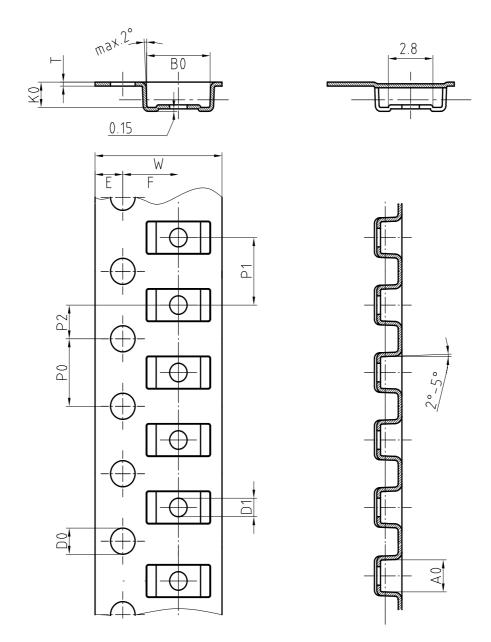
VISHAY

Package Dimensions in mm (Inches)



Vishay Semiconductors

Blistertape for SMF



1	Mat:	Α0	В0	K0	W	T	P0	P2	P1	D0	D1	E	F
	PS	1.9	4.0	1.5	8.0	0.235	4.0	2.0	4.0	1.5	1	1.75	3.5

18513

S07B / 07D / 07G / 07J / 07M

Vishay Semiconductors



Ozone Depleting Substances Policy Statement

It is the policy of Vishay Semiconductor GmbH to

- 1. Meet all present and future national and international statutory requirements.
- 2. Regularly and continuously improve the performance of our products, processes, distribution and operating systems with respect to their impact on the health and safety of our employees and the public, as well as their impact on the environment.

It is particular concern to control or eliminate releases of those substances into the atmosphere which are known as ozone depleting substances (ODSs).

The Montreal Protocol (1987) and its London Amendments (1990) intend to severely restrict the use of ODSs and forbid their use within the next ten years. Various national and international initiatives are pressing for an earlier ban on these substances.

Vishay Semiconductor GmbH has been able to use its policy of continuous improvements to eliminate the use of ODSs listed in the following documents.

- 1. Annex A, B and list of transitional substances of the Montreal Protocol and the London Amendments respectively
- 2. Class I and II ozone depleting substances in the Clean Air Act Amendments of 1990 by the Environmental Protection Agency (EPA) in the USA
- 3. Council Decision 88/540/EEC and 91/690/EEC Annex A, B and C (transitional substances) respectively.

Vishay Semiconductor GmbH can certify that our semiconductors are not manufactured with ozone depleting substances and do not contain such substances.

> We reserve the right to make changes to improve technical design and may do so without further notice.

Parameters can vary in different applications. All operating parameters must be validated for each customer application by the customer. Should the buyer use Vishay Semiconductors products for any unintended or unauthorized application, the buyer shall indemnify Vishay Semiconductors against all claims, costs, damages, and expenses, arising out of, directly or indirectly, any claim of personal damage, injury or death associated with such unintended or unauthorized use.

Vishay Semiconductor GmbH, P.O.B. 3535, D-74025 Heilbronn, Germany

www.vishay.com **Document Number 85733** Rev. 1.8, 13-Apr-05



Vishay

Disclaimer

All product specifications and data are subject to change without notice.

Vishay Intertechnology, Inc., its affiliates, agents, and employees, and all persons acting on its or their behalf (collectively, "Vishay"), disclaim any and all liability for any errors, inaccuracies or incompleteness contained herein or in any other disclosure relating to any product.

Vishay disclaims any and all liability arising out of the use or application of any product described herein or of any information provided herein to the maximum extent permitted by law. The product specifications do not expand or otherwise modify Vishay's terms and conditions of purchase, including but not limited to the warranty expressed therein, which apply to these products.

No license, express or implied, by estoppel or otherwise, to any intellectual property rights is granted by this document or by any conduct of Vishay.

The products shown herein are not designed for use in medical, life-saving, or life-sustaining applications unless otherwise expressly indicated. Customers using or selling Vishay products not expressly indicated for use in such applications do so entirely at their own risk and agree to fully indemnify Vishay for any damages arising or resulting from such use or sale. Please contact authorized Vishay personnel to obtain written terms and conditions regarding products designed for such applications.

Product names and markings noted herein may be trademarks of their respective owners.

Revision: 18-Jul-08

Document Number: 91000 www.vishay.com

Mouser Electronics

Authorized Distributor

Click to View Pricing, Inventory, Delivery & Lifecycle Information:

Vishay:

<u>S07J-GS08</u> <u>S07B-GS08</u> <u>S07D-GS08</u> <u>S07G-GS08</u> <u>S07M-GS08</u> <u>S07M-GS18</u> <u>S07B-GS18</u> <u>S07D-GS18</u> <u>S07D-GS18</u> <u>S07D-GS18</u>